#### Installing and using the Safety App

The first line of defense against COVID-19 this fall will be keeping sick people away from campus.



No students, faculty or staff will be allowed onto campus if anyone in their household, or anyone with whom they have been in close contact, exhibits symptoms of COVID-19.

Parents, caregivers and employees will need to use this Safety App to actively report on their households and their close contacts every day before arriving on campus, no later than 7:30am.

The installation instructions below refer to a "Welcome" email: the relevant links can also be found at www. gordonschool.org/app

# IOS/APPLE INSTALL GUIDE 🗯



1. OPEN YOUR "WELCOME TO SAFETY APP" EMAIL AND CLICK ON THE APP STORE DOWNLOAD BUTTON.



2. DOWNLOAD APP ON YOUR DEVICE.



3. CLICK ALLOW SO THE APP CAN SEND YOU NOTIFICATIONS.



THE APP WILL WALK YOU THROUGH CHANGING YOUR PASSWORD. SEE "HOW TO CHANGE PASSWORD" PDF FOR STEP-BY-STEP INSTRUCTIONS.

## ANDROID INSTALL GUIDE





1. OPEN YOUR "WELCOME TO SAFETY APP" EMAIL AND CLICK ON THE GOOGLE PLAY INSTALL BUTTON.



2 INSTALL APP ON YOUR DEVICE.



THE APP WILL WALK YOU THROUGH **CHANGING YOUR** PASSWORD. SEE "HOW TO CHANGE PASSWORD" PDF FOR STEP-BY-STEP INSTRUCTIONS.

## HOW TO CHANGE PASSWORD ##

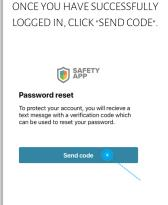




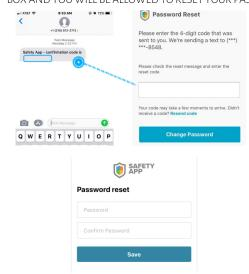
THE "WELCOME TO SAFETY APP" EMAIL CONTAINS A TEMPORARY PASSWORD LOG-IN TO THE APP USING:

- USERNAME: YOUR EMAIL
- PASSWORD: TEMPORARY PASSWORD



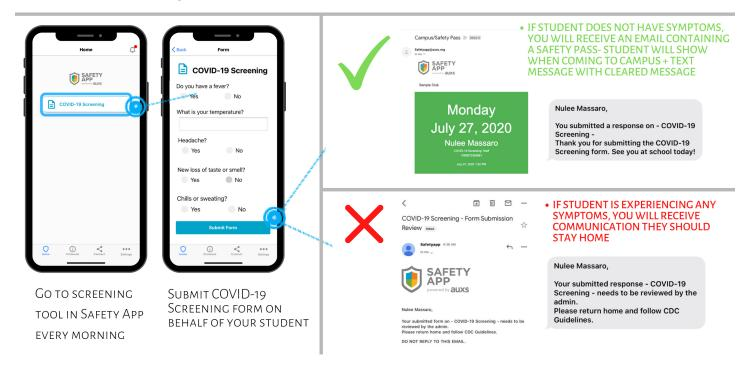


YOU WILL RECEIVE A TEXT MESSAGE INCLUDING A CONFIRMATION CODE. MANUALLY ENTER THIS RESET CODE INTO THE DESIGNATED BOX AND YOU WILL BE ALLOWED TO RESET YOUR PASSWORD



### COVID-19 SCREENING TOOL





#### For technical support...

For technical support, please contact Marlon Henry, Technology Director at mhenry@gordonschool.org

App download links and other information are at www.gordonschool.org/app

